


WHAT IS THE ETHNIC MAKE-UP OF OUR GP WORKFORCE?




77% of GPs identify as **European (Pākehā)** compared to 70% of the general population




4% of GPs identify as **Māori** compared to 17% of the general population




2% of GPs identify as **Pacific peoples** compared to 8% of the general population



19% of GPs identify as **Asian** compared to 15% of the general population



3% of GPs identify as **Middle Eastern/ Latin American/ African** compared to 2% of the general population



2% of GPs identify as other or refused to answer compared to 2% of the general population